### All Rights Reserved

Materials and specifications are subject to change without notice. Featured machines in photos may include additional equipment. See your XCMG dealer for available options.





XCMG FOR YOUR SUCCESS



Add: Level 10, 185 Victoria Square, Adelaide 5000 Australia Phone: +61 0411 591 394

Email: royrossini@xcmg.com xcmgaustralia@xcmg.com

#### **XUZHOU CONSTRUCTION MACHINERY GROUP IMP. & EXP. CO., LTD**


Add:NO.1, Tuolanshan Road, Xuzhou Economic Developing Zone, Jiangsu,China 221004

Tel: +86 (0) 516 8773 9228 Fax: +86 (0) 516 8773 9230

E-mail: royrossini@xcmg.com xcmgaustralia@xcmg.com







Rated Power:30.7kW Operating Weight: 5.7t

Standard Bucket Capacity: 0.16m<sup>3</sup>





## **INTRODUCTION OF XCMG**

Founded in 1943, XCMG is a multinational corporation with the most comprehensive range of competitive, invential products in the construction machinery industry. Our business covers eight key areas: construction machinery, heavy trucks, mining machinery, sanitation machinery, machinery components, construction, finance, and the ICT industry.

XCMG has established a global R&D network with a total of six centers in China, the US, Germany, Brazil and India, with China national technology center at its core. In addition to a number of manufacturing bases in China, the US, Germany, the Netherlands, Poland, Austria, Brazil, India, and Uzbekistan, we possess two complete machine brands (XCMG, Schwing), and several component brands including FT, AMCA. It is the strength of this global R&D network and manufacturing operations that has made XCMG the industry leading global construction equipment manufacturer that it is today.

For more than 30 years, XCMG has been sowing the seeds of overseas development as the No. 1 exporter in China's construction machinery industry. Today, we have 42 branches and offices, 315 distributors, 526 contractors in 188 countries and regions worldwide and are still growing rapidly.

## **XCMG IN AUSTRALIA**

Since its foundation in 2006, XCMG is gradually establishing a complete network including: local distribution, supply chain management and an integrated customer services and training. Nowadays, with one headquarter in Adelaide, XCMG Australia has 6 professional dealers focusing on construction equipment business. Meanwhile, XCMG has deep connections with mining giants like Rio Tinto, BHP and MMG in Australia.

Our local professional team and cutting-edge innovation platform guarantee that our products are carefully crafted to the smallest detail according to the diverse needs of Australian customers.









# High Performance from a Compact size

# > Performance meets Efficiency

Designed to combine power and smoothness, the XE55U is ready to take on the challenge. This short-tail 5,7 tonnage machine can easily perform on your jobsites even in confined spaces. Its versatility is enhanced by two standard hydraulic circuits (AUX1 & AUX2) and precise oil flow control. High digging and lifting performance together with smooth driving performance make this XE55U complete.

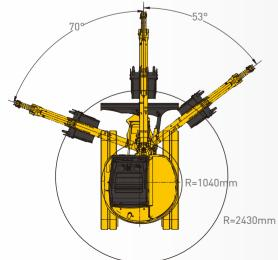
• The Kubota V2403 Stage V common rail diesel engine with EGR, DOC and DPF technology is an excellent match with our improved hydraulic load sensing system. This combination ensures fuel efficient and smooth control, regardless of its load. Our powerful XE55U has become therefore more fuel efficient even under heaviest circumstances and is a pleasure to operate.

# Tight Tail Swing

This tight tail swing model and short slewing radius prove to be highly versatile when undertaking operations in a confined space. The left and right boom swing angle is respectively 70 ° and 53 °, it can realize complex operation together with upper structure slewing to ensure that the digging is parallel with wall surface in narrow space through the cooperation of upper structure slewing so as to easily deal with various operating conditions.

# Optional Angle Dozer Blade

The dozer blade can swing to the left and right, which makes the machine operate more efficiently when grading.



Most compact one than ever.



### > Ergonomic and Comfortable

With the XE55U, your comfort comes first. The cab has a wide entrance door, which makes it more accessible.The OPG/TOPS/ROPS(ISO 3471) cabin maximises your safety.



# Easy Access for Maintenance

### **▶** Easy Service Access

Our XE55U is developed with taking particular attention to easy service access. With a single access point for the daily maintenance of all main components, fuel level gauge and refuelling through the lockable cap.







# **One-sided Engine Maintenance**

The XE55U is designed for lower maintenance cost with longer service intervals - resulting in more machine availability on-site. Meanwhile, skilled XCMG-trained technicians are available to provide extra support when needed.





- 1 Fuel filter
- Engine oil filter
- 3 Water separator
- 4 Coolant

- 6 Air filter
- 6 Battery
- 7 Radiator & Oil cooler



# **Technical Specifications**

### **■** Engine

	XE55U
Make/model	Kubota/V2403/EU Stage V
Fuel/cooling	Diesel/Liquid, forced circulation
No. of cylinders	4
Piston displacement	2434cm³
Power output	30.7 kw (41.1 hp) / 2200 rpm (ISO 14396)
Max torque	159.8Nm/1500 rpm
Bore × stroke	87mm×102.4mm
Alternator	12 V· 60A

#### ■ Fluid capacities

	XE55U
Cooling system (radiator capacity)	12 l
Engine lubrication plus oil filter	9.5 L
Fuel tank	68 L
Hydraulic tank	46 L
Hydraulic system	411
Final drive case (each)	1 L

### **■** Environment

Noise levels comply with environmental regulations (dynamic values).

#### Noise emission

	XE55U
Noise level LpA (ISO 6396)	79dB(A)
Noise level LwA (ISO 6395)	96dB(A)

#### **■** Undercarriage

 $\hbox{X-type under carriage. The heavy-duty crawler chassis is very resilient with its fully}\\$ welded, stress-free structure.

Long service life is ensured by the use of first-class materials: hydraulic chain adjusters with shock-absorbing return springs, lifetime-lubricated track rollers

#### Number of rollers and track shoes

	XE55U
Bottom rollers (per side)	5
Track shoes	Rubber
Overall track length	2490mm
Shoe width	400mm



### ■ Hydraulic system

This original XCMG design allows independent and combined operations of all functions by hydraulic piloted controlled levers.

	XE55U
Туре	Load-sensing axial-piston pump with variable displacement
Total hydraulic capacity	158.4V/min
AUX1 & AUX2 maximum flow rate	90l/min
AUX1 / AUX2 standard relief pressure	170bar
AUX1 & AUX2 maximum flow rate	158.4Vmin 90Vmin

#### • Maximum system pressure

	XE55U
Boom	320bar
Arm / bucket / travel	320/320/284bar
Swing	230bar

#### ■ Swing mechanism

High-torque, axial piston motor with planetary reduction gear bathed in oil. Swing circle is single-row, shear type ball bearing with induction-hardened internal gear. Internal gear and pinion gear immersed in lubricant. Equipped with an automatic multi-disc slew brake.

#### • Swing system

	XE55U
Boom swing, left	70°
Boom swing, right	53°
Slew rate	9.5rpm

#### **■** Drive

Each track is driven by an independent, high-torque, axial piston motor through planetary reduction gears. Two control levers provide smooth travel or counterrotation upon demand.

#### • Speed & traction

	XE55U
Travel speed (low - high)	2.8-4.6km/h
Traction force	52.8KN
Gradeability	70%/35°

### ■ Digging forces (ISO 6015)

At power boost.

	XE55U
Digging force, standard arm (ISO 6015)	24.3kN
Digging force, long arm (ISO 6015)	23.4kN
Digging force, bucket (ISO 6015)	44.5kN

#### **■** Weight

	XE55U
Operating weight with cab and bucket(ISO6016)	5700kg
Ground pressure with rubber tracks	0.32kgf/cm²
Transport mass (no attachment)	5626kg
Weight of steel tracks	310kg
Weight of rubber tracks	240kg
Additional weight for long arm	27kg





# Dimensions & Working Range

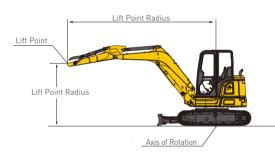
# XE55U

#### ■ Cab • standard arm (1570mm) • standard counterweight • without bucket

Life Ballan Hallaha	Over Front						Over Side						Max Radius (Mm)
Lift Point Height	Lift At Max Radiux(Kg)	1.0m	2.0m	3.0m	4.0m	5.0m	Lift At Max Radius(Kg)	1.0m	2.0m	3.0m	4.0m	5.0m	Max Radius (Mill)
4m	1160*				1260		730				800		4198
3m	930				1250		580				790		4848
2m	810			1900	1220	880	510			1150	760	550	5250
1m	810			1800	1180	860	500			1070	730	540	5242
0m	830		1990*	1760	1150	850	510		1900	1030	700	530	5075
-1m	940		3660	1750	1150		580		1910	1020	700		4637
-2m	1250		3300*	1770			760		1950	1040			3804

### ■ Cab • long arm (1900mm) • standard counterweight • without bucket

Life Ballet Hallaha		Over Side						Max Radius (Mm)					
Lift Point Height	Lift At Max Radiux(Kg)	1.0m	2.0m	3.0m	4.0m	5.0m	Lift At Max Radius(Kg)	1.0m	2.0m	3.0m	4.0m	5.0m	Max Radius (Mill)
4m	1013				1272		641				809		4600
3m	839				1261		526				799		5188
2m	763			1920	1226	878	475			1170	767	550	5486
1m	739			1810	1181	859	457			1073	726	532	5553
0m	760		2078*	1746	1147	843	467		1853	1017	694	517	5397
-1m	840		3600	1728	1132		514		1863	1001	681		4994
-2m	1052		3646	1741			640		1898	1013			4254



#### 🗓 : Over front

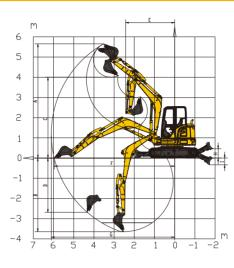
#### 궠: Over side or 360°

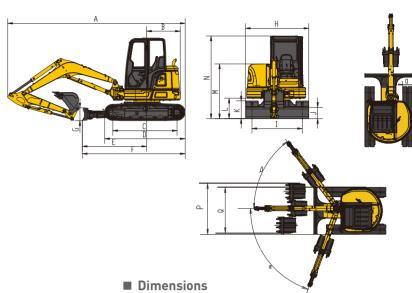
- 1. The lifting capacity is based on the ISO10567 standard.
- 2. \* = The maximum lifting capacity is limited by the hydraulic capacity of the machine.

  3. The lifting capacity does not exceed 87% of the hydraulic capacity or 75% of the tipping load vith the machine on level and firm ground.
- 4. The operator should be familiar with the machines operating- and maintenance manual. Local regulations concerning the safe operation of machinery must be followed at all times.
- 5. The lift diagrams only covers machines that are originally built by XCMG: without lifting chains and any other lifting equipment.

  6. When the excavator is used to lift or handle materials, it must comply with local regulations
- and be equipped with the necessary hose burst valves and an overload warning device complying with EN474-5.







### ■ Working range

		XE55U
Α	Maximum digging height - std arm	5650 mm
	Maximum digging height - long arm	5770 mm
В	Maximum digging depth - std arm	3640 mm
	Maximum digging depth - long arm	3880 mm
С	Maximum dumping height - std arm	4010 mm
	Maximum dumping height - long arm	4310 mm
D	Maximum vertical wall digging depth - std arm	2690 mm
	Maximum vertical wall digging depth - long arm	2900 mm
Е	Minimum swing radius - std arm	2430 mm
	Minimum swing radius - long arm	2490 mm
F	Maximum digging reach at ground level - std arm	5960 mm
	Maximum digging reach at ground level - long arm	7740 mm
G	Maximum digging reach - std arm	6110 mm
	Maximum digging reach - long arm	6320 mm
Н	Maximum dozer lifting height	450 mm
1	Maximum dozer cutting depth	400 mm

	/		
		XE55EU	
Α	Overall length	5340 mm	
В	Tail slew radius	1040 mm	
С	Tumbler length	1990 mm	
D	Track length	2490 mm	
Е	Dozer blade, maximum reach at ground level	1995 mm	
F	Undercarriage length	3185 mm	
G	Dozer blade height	400 mm	
Н	Overall width	1831 mm	
I	Track gauge	1560 mm	
J	Minimum ground clearance	315 mm	
K	Track height	550 mm	
L	Ground clearance of counterweight	637 mm	
M	Overall height of engine hood	1695 mm	
Ν	Overall height	2555 mm	
0	Track shoe width	400 mm	
Р	Working width at maximum right-hand rotation	2130 mm	
Q	Working width at maximum left-hand rotation	1960 mm	
R	Maximum boom offset to the right	815 mm	
S	Maximum boom offset to the left	605 mm	
а	Maximum boom swing angle to the right	70°	
ß	Maximum boom swing angle to the left	53°	

# > Standard and optional equipment

### **■** Engine

Safety

Kubota engine V2403, EU Stage V, EGR, DUC, DPF	
■ Hydraulic system	
Single or dual way pipeline (AUX1)	•
Dual way pipeline (AUX2)	•
Hydraulic quick coupler line	•
Fingertip proportional control	•

OPS/ROPS (ISO 3471)	
PG	0
djustable seat	•
extile and permeable suspension seat with retractable belt	0

Air conditioning
Colour LCD monitor AM/FM radio with Bluetooth DAB radio with Bluetooth

Boom, arm and dozer cylinder safety valves	•
Travel alarm	•
Rotation beacon	0
Engine overheat warning and restart prevention system	•
Quick coupler switch with alarm	•
Emergency stop switch	•
Front and top cab protection	0
LED work lights (2 on cab-front, 1 on cab-rear, 1 on boom)	•

#### ■ Undercarriage

<u> </u>	
ixed undercarriage	•
ilewing dozer blade	0
ie down bracket	•
Rubber tracks 400 mm	•
iteel tracks 400 mm	0

#### Other

Standard arm 1570 mm	
Long arm 1900 mm	0
General purpose bucket 0.16 m³	0
Quick counter attachments such as hammer clamshell	0

Standard:

· Some of these standard or optional equipment may not be available for certain markets.

Pictures may include attachments and optional equipment that are not available in your area.
 Materials and specifications are subjected to change without advance notice.
 Please contact your local XCMG dealer for more information on availability or to customise

your machine to suit your applications requirements.

# Optimum Services, XCMG Guaranteed







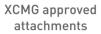
















Financial solutions

Maintenance contract

Telematics







# **Professional Integrated Complete Solutions**

XCMG group has built a strong reputation based on the quality, reliability and durability of its construction machinery. What's more, XCMG has gradually established a service network to constantly provide its local integrated and highly efficient complete solutions for all customers.

# Full Range of Services Ready for you

In order to respond to your needs as fast as possible, XCMG experts are on their way to your job site from one of our facilities near you. Full range of services are available in order to reduce your total cost of ownership and increase your revenue.













